
Suggested levels for Guided Reading, DRA™ Lexile[®] and Reading Recovery[™] are provided in the Pearson Scott Foresman Leveling Guide.

20 ctal Studies Neighborhoods

by Barbara L. Luciano illustrated by Michael Rex



Genre	Comprehension Skills and Strategy
Nonfiction	 Author's Purpose Compare and Contrast Ask Questions

Scott Foresman Reading Street 1.2.3





social studies



Neighborhoods

by Barbara L. Luciano illustrated by Michael Rex





Editorial Offices: Glenview, Illinois • Parsippany, New Jersey • New York, New York Sales Offices: Needham, Massachusetts • Duluth, Georgia • Glenview, Illinois Coppell, Texas • Sacramento, California • Mesa, Arizona





I live in a city.

Look at my neighborhood.

Lots of people live and work here.



Every effort has been made to secure permission and provide appropriate credit for photographic material. The publisher deeply regrets any omission and pledges to correct errors called to its attention in subsequent editions.

Unless otherwise acknowledged, all photographs are the property of Scott Foresman, a division of Pearson Education.

Illustrations by Michael Rex

ISBN: 0-328-13167-9

Copyright © Pearson Education, Inc.

All Rights Reserved. Printed in the United States of America. This publication is protected by Copyright, and permission should be obtained from the publisher prior to any prohibited reproduction, storage in a retrieval system, or transmission in any form by any means, electronic, mechanical, photocopying, recording, or likewise. For information regarding permission(s), write to: Permissions Department, Scott Foresman, 1900 East Lake Avenue, Glenview, Illinois 60025.

3 4 5 6 7 8 9 10 V010 14 13 12 11 10 09 08 07 06 05



I live in the country. I))


Look at my neighborhood. Many farm animals live here.




I live in a city.

Look at my neighborhood.

I have pals who pitch and catch.






I())


I live in a town.

Look at my neighborhood. I ride my bike with Chad.






I live at a lake. Look at my neighborhood. I swim and go out in boats.





You saw many neighborhoods.

They are not the same. Which one is like yours?



Think and Share Read Together

- **1.** Why does the author write about different neighborhoods?
- 2. Copy the chart on your paper. Write two questions you have about the book.

My Questions		

- **3.** Look at page 5. Which words on this page end in *-tch*?
- **4.** Look at the picture on page 6. What does the picture tell about this neighborhood?